

What's new in MATLAB and Simulink for Model-Based Design

Magnus Jung Application Engineer

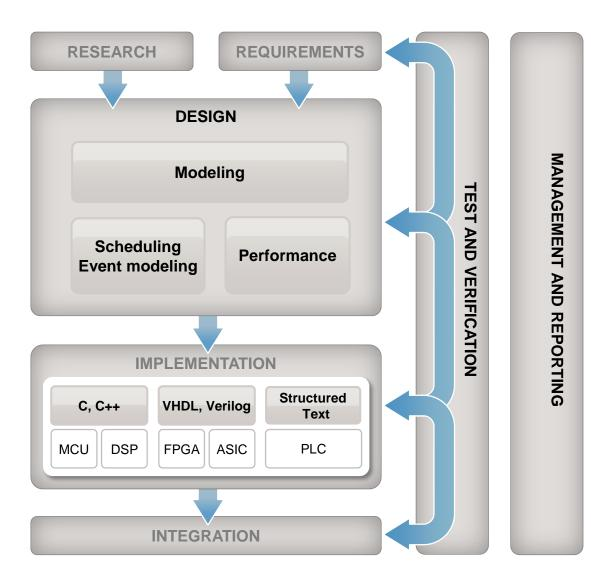




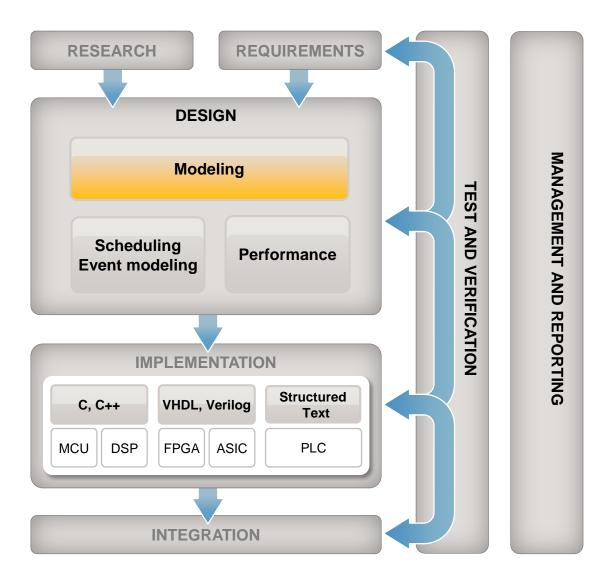
What's New?

| | Close | | | |
|--|-------|--|---|----------|
| < All Products | | Simulink Release Notes | | |
| < Simulink | 0 | Bug Reports Bug Fixes | | |
| Release Notes for Simulink ON THIS PAGE R2016a R2015aSP1 R2015b R2015a R2014b R2014a R2014a R2013b Compatibility Summary | | R2016a New Features, Bug Fixes, Compatibility Constant Simulation Analysis and Performance Automatic Solver Option: Set up and simulation Metadata Diagnostics: Unde Multi-Input Root Inport Mapping: Conner Simulation for Mixed Targets: Simulate Multi-Input Root Inport Mapping: Conner Simulation for Mixed Targets: Simulate Time Out feature for Performance Advis Solver Profiler to speed up simulation pr Diagnostic Viewer performance improve Component-Based Modeling Variant Source and Sink Blocks with Cc Scoping Simulink Functions: Call Simul Mask Dialogs: Create masks with flexib Mask Images: Quickly add images to rr Tracing Simulink Functions: Display colored | e ulate your model more quickly with automatic | , |
| | | | R2011b | > R2015b |
| | | | R2011a | |



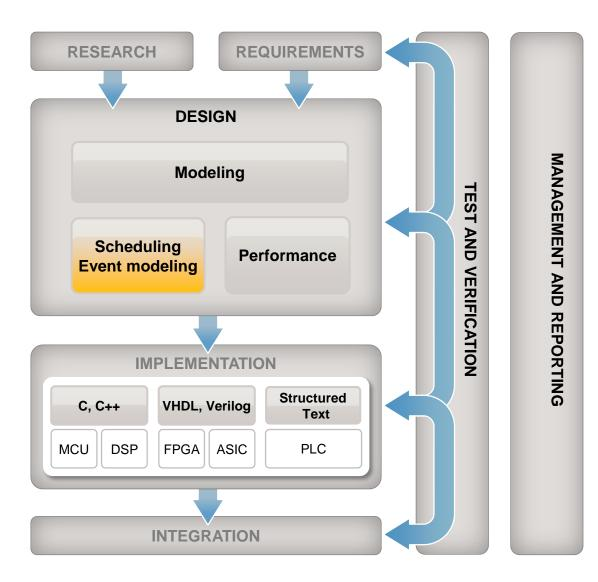






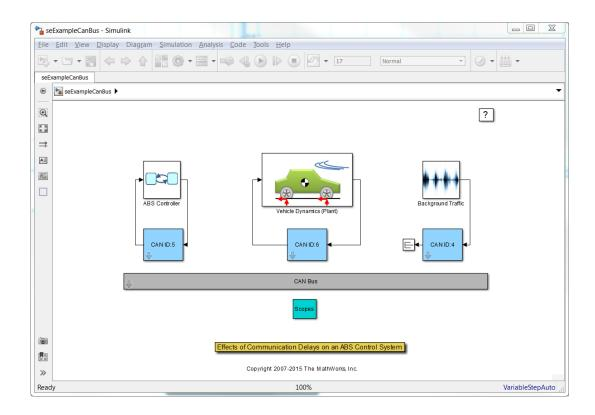
| MATLAB R2016a 64-Bit | | | | and the second se | | AND TAXABLE INC. | | o X |
|----------------------------------|-------------------------------|---------------------|----------------------|---|---------|-------------------------------|--|--------------------|
| HOME PLOTS | APPS | SHORTCUTS | | | | | 🖪 Expo 🎥 L 🎥 M 🖸 cl 🖻 🧸 🔚 🗇 💬 🔁 🕐 Search Documentation | P 🖬 |
| 🗟 🕂 🗀 🕞 Find Files | . ↓ | Bew Variable | 🚽 Analyze Code | Preferen | ces 🔗 | Community | | |
| | | 🕞 Open Variable 👻 | | Set Pati | | | | |
| New New Open 🔛 Compare | Import Save Data Workspace | 🛃 Clear Workspace 👻 | 没 Clear Commands 👻 S | imulink Layout 🗰 Parallel | Add One | Help 😁 Request Support | | |
| FILE | | ARIABLE | | MULINK ENVIRONME | | RESOURCES | | |
| Þ 🔶 🔃 💭 👢 🕨 C: 🕨 Projects | | | | • | | | | - , |
| urrent Folder | | Command Window | v | | | | | |
| Name * | | fx >> | | | | | | |
| Folder | | | | | | | | |
| 🖽 🔔 drafts | | | | | | | | |
| ⊞ 📜 present ⊞ 📜 slprj | | | | | | | | |
| Script | | | | | | | | |
| openSE_resource.m | | | | | | | | |
| Simulink Model | | | | | | | | |
| ち modelingExample.slx | | | | | | | | |
| WinZip File | | | | | | | | |
| | | | | | | | | |
| odelingExample.slx (Simulink Mod | iel) | ~ | | | | | | |
| /orkspace | | • | | | | | | |
| lame - Value | | | | | | | | |
| | | | | | | | | |
| • III | | b | | | | | | |
| - | | | | | | | | |
| 📀 🔯 🤗 🌔 | 🤊 🚺 [| 3 📣 剩 | V 🗘 🕄 🧕 | | | | 2008) C · P I al 20 | 16:41 016-04-19 |

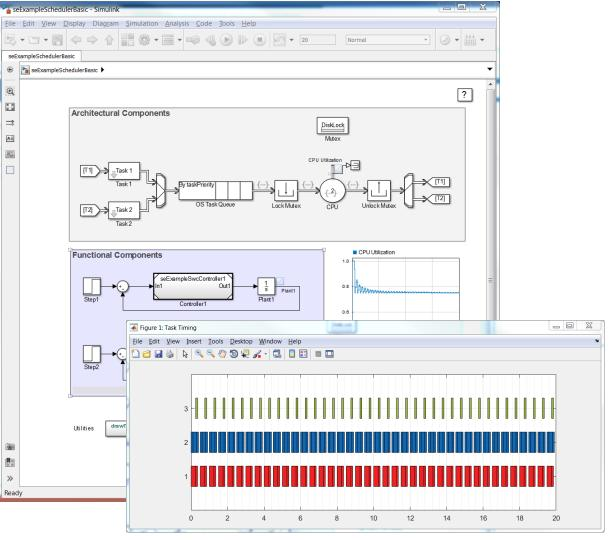






Messages, Functions and Scheduling

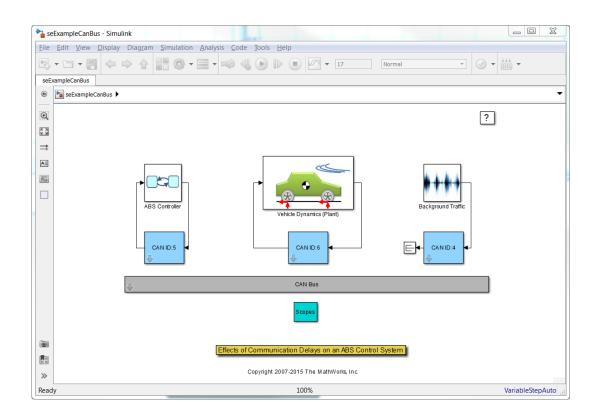


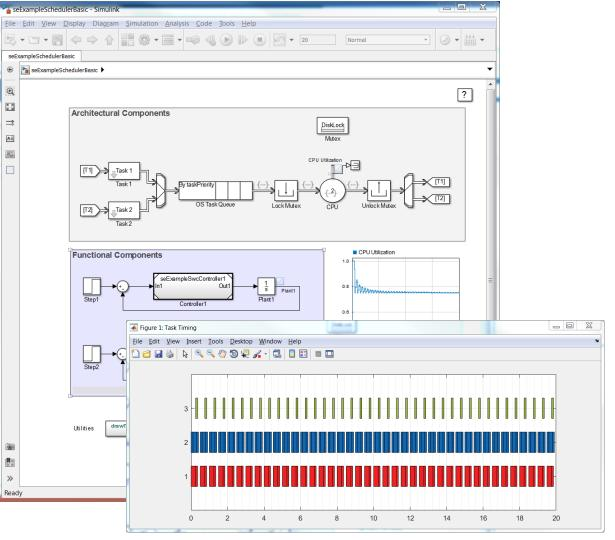




New SimEvents

Discrete-event simulation engine for multidomain system models

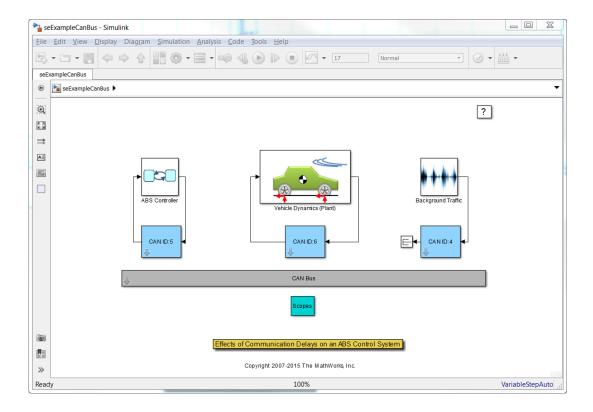






New SimEvents

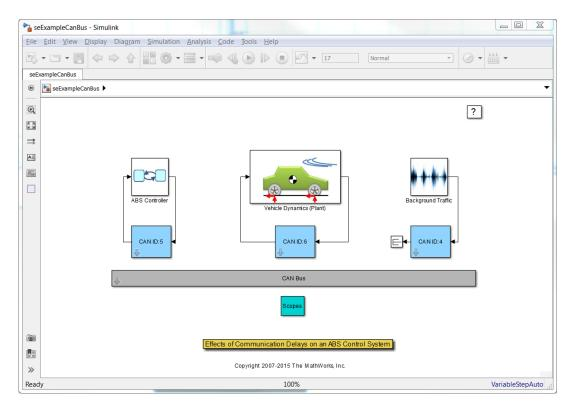
Discrete-event simulation engine for multidomain system models





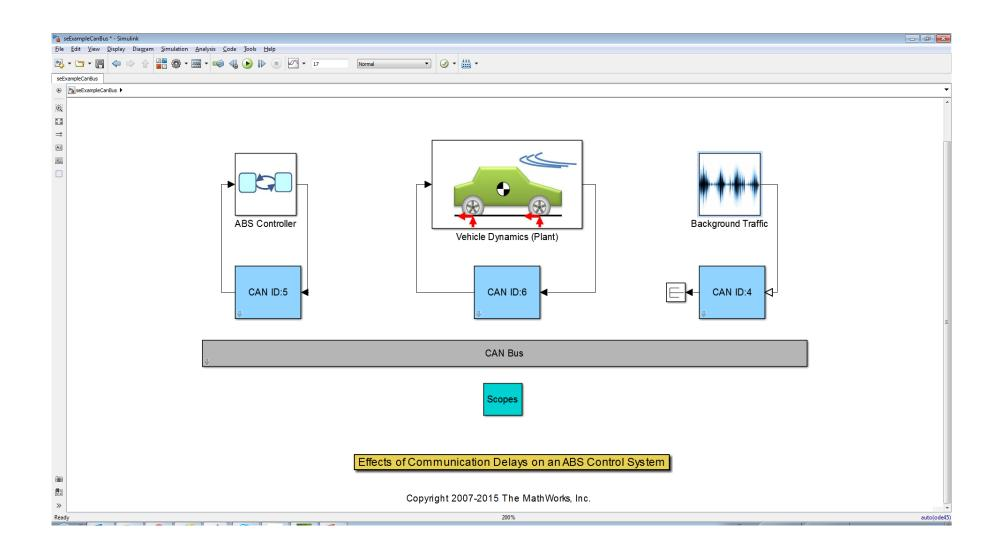
New SimEvents

Discrete-event simulation engine for multidomain system models

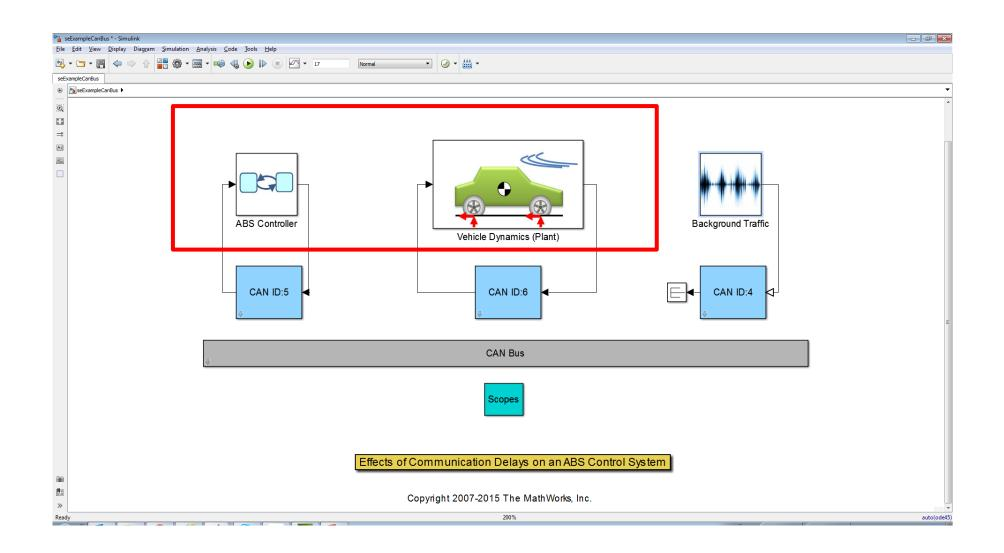


How does communication delays effect your system performance?

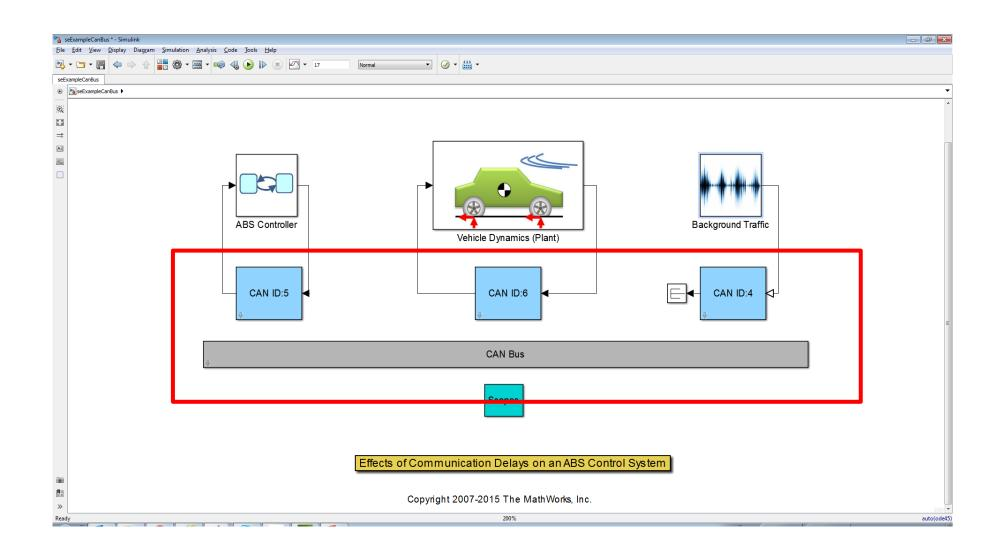




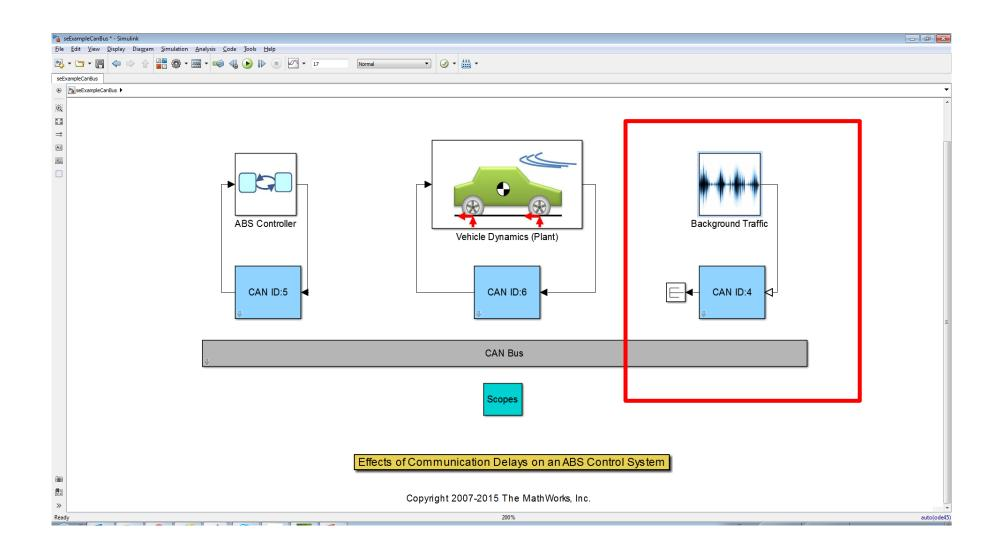




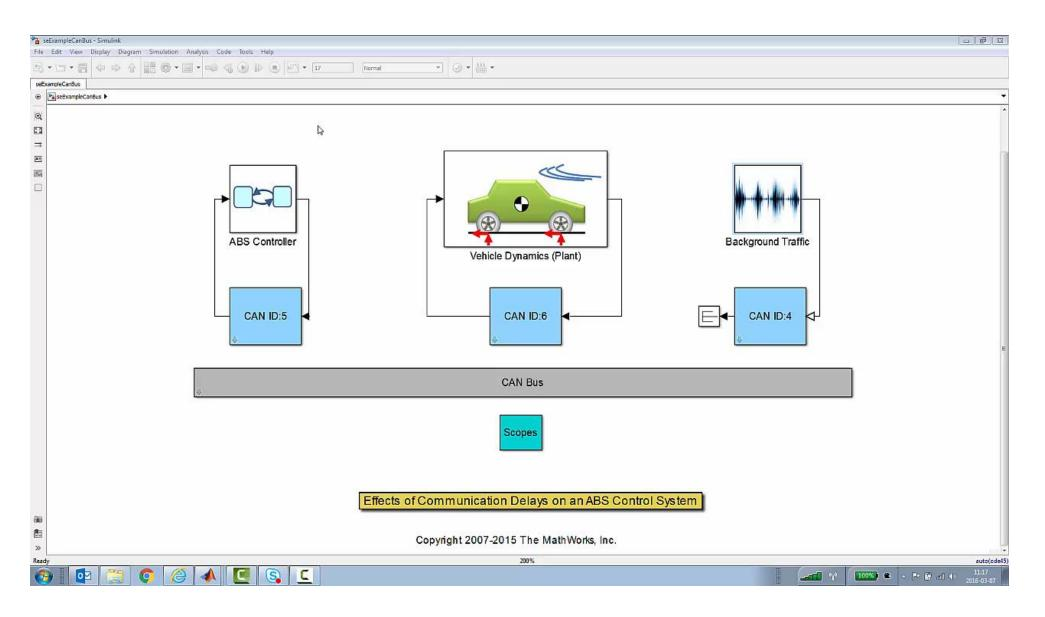






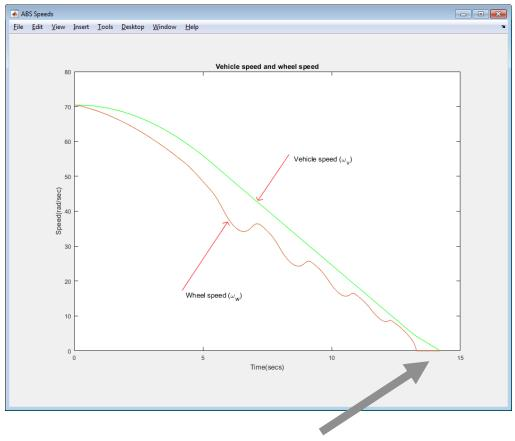








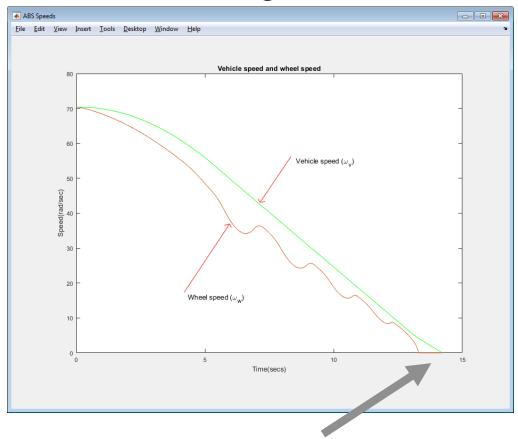
Without background noise



Vehicle stops after 14.2 seconds

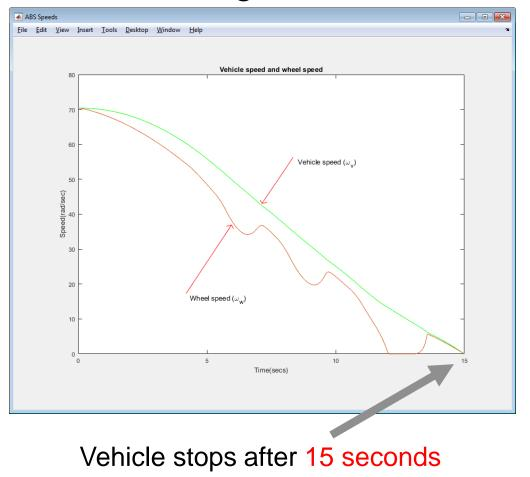


Without background noise

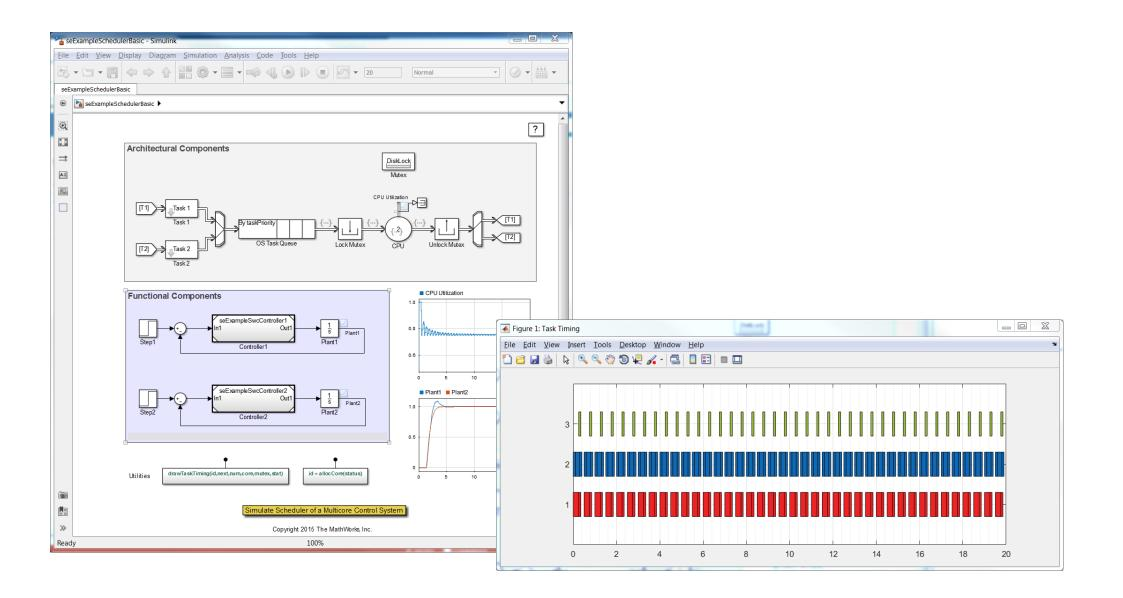


Vehicle stops after 14.2 seconds

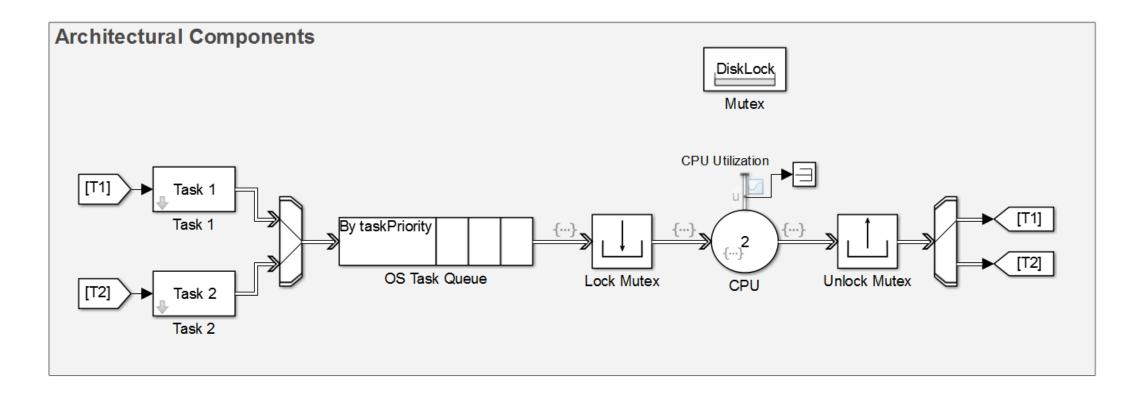
With background noise



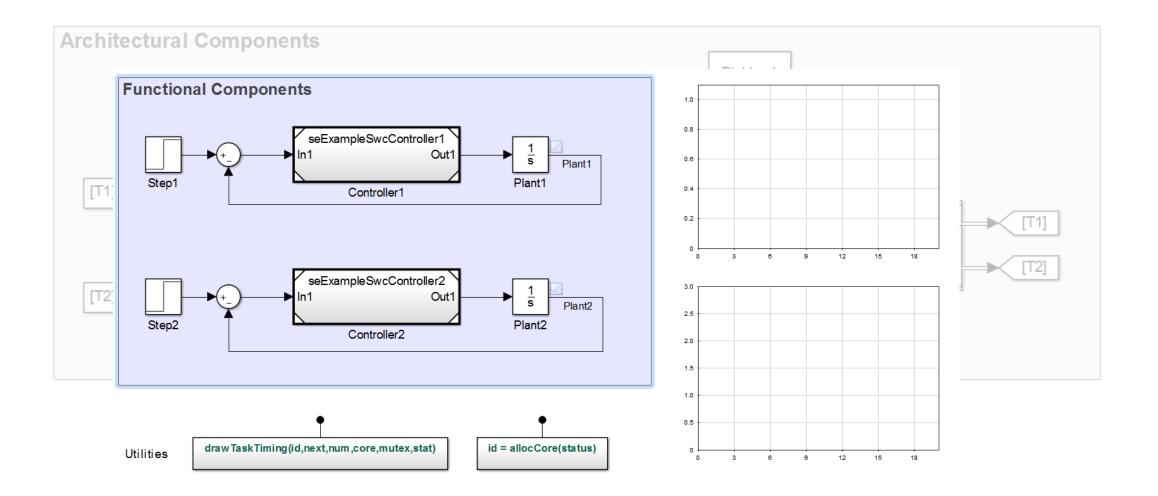




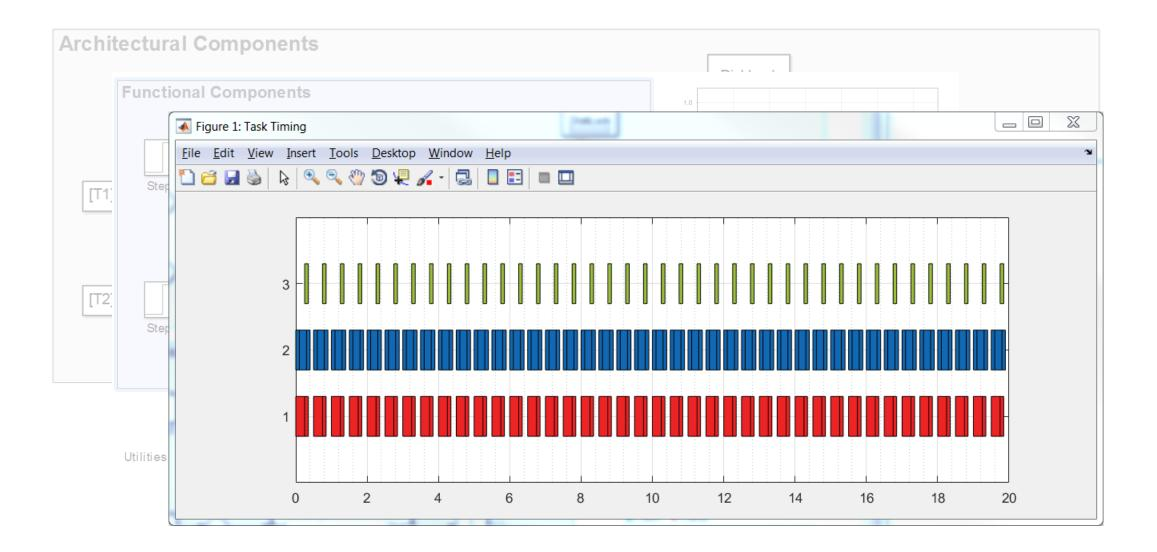




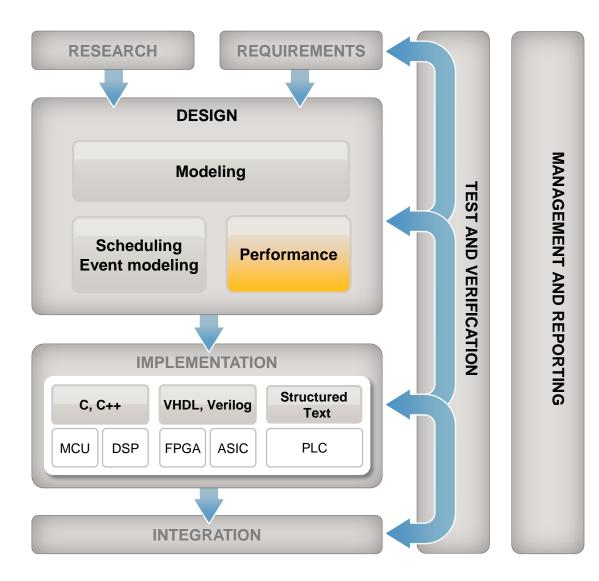














Fast Restart

Run consecutive simulations more quickly





Fast Restart

Run consecutive simulations more quickly





Fast Restart

Run consecutive simulations more quickly

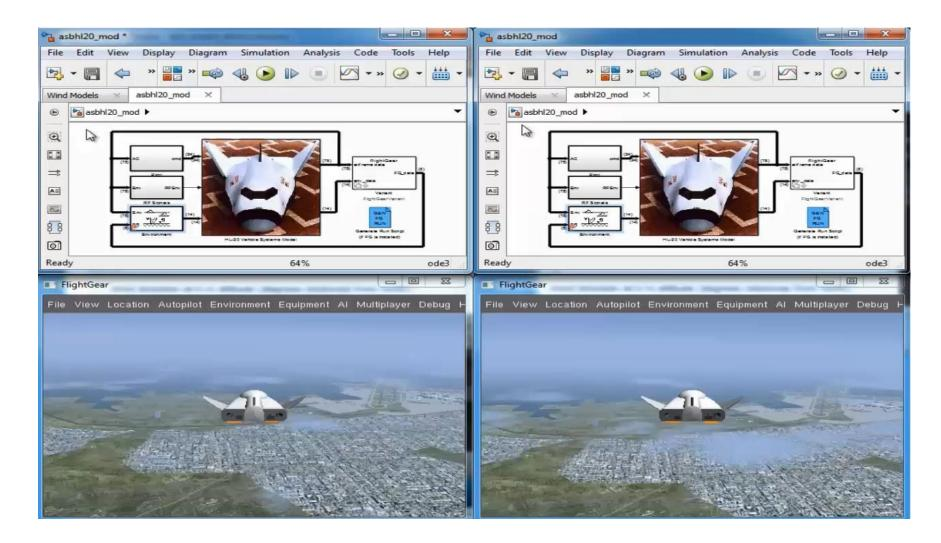








Simulink - Faster consecutive simulations Fast Restart



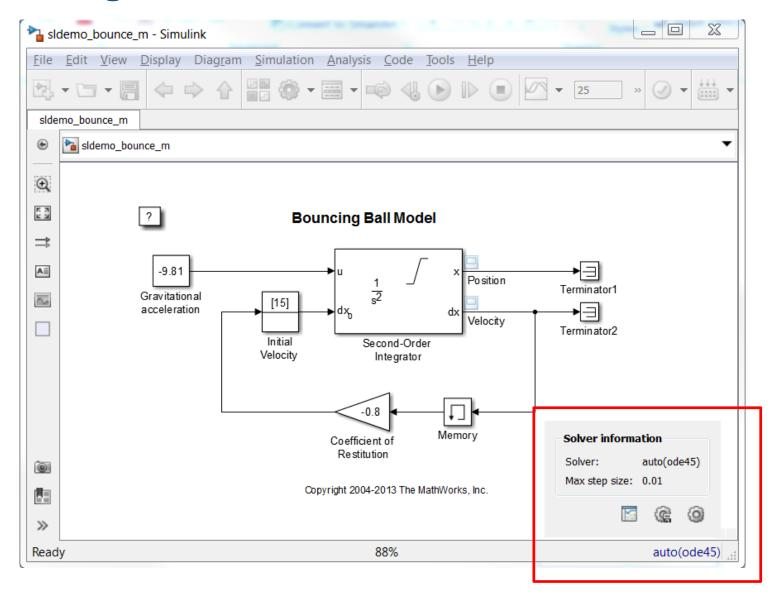


Automatic Solver Selection

| Configuration Parameters: sldemo_b | pounce_m/Configuration (Active) |
|---|---|
| ★ Commonly Used Parameters | ■ All Parameters |
| Select: Solver Data Import/Export Optimization Diagnostics Hardware Implementation Model Referencing Simulation Target Code Generation HDL Code Generation | Simulation time Start time: 0.0 Stop time: 25 Solver options Type: Variable-step • Solver: auto (Automatic solver selection) • • Additional options |
| | OK Cancel Help Apply |

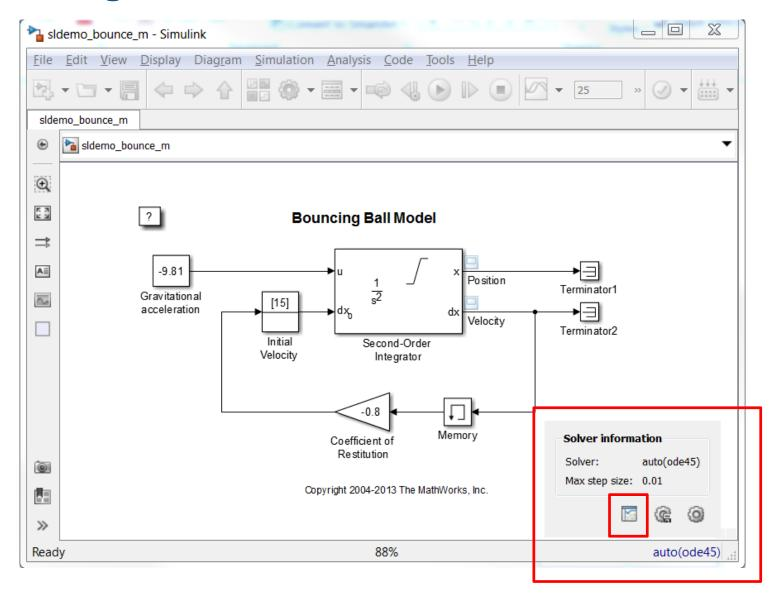


Understanding the selected solver





Understanding the selected solver

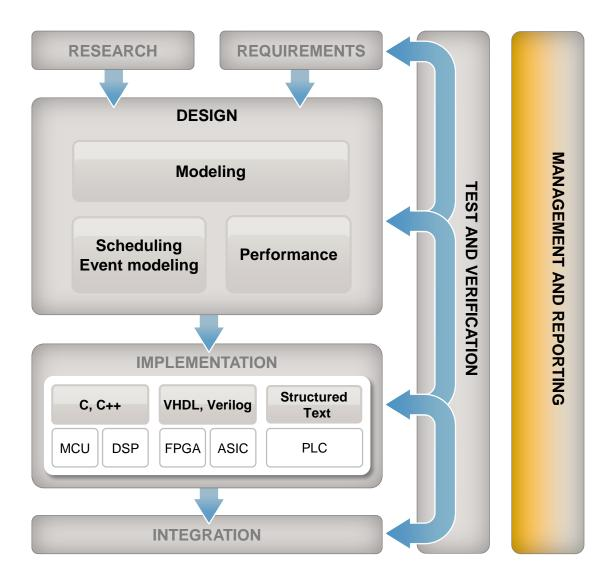




Understanding the selected solver - Solver Profiler

| A Solver Profiler: sldemo_bounce | e_m - Statistics | Annual Space | - Products Inc | | 1-0-0 | . WLEDA | - | |
|---------------------------------------|------------------|---|--|---|-------------|--------------------------------------|-----------------|-----------------------------------|
| SOLVER PROFILER | | | | | Z | 🖪 Expo 🚠 L 🚠 M | HCcl | e 🞝 🗄 🖢 e 🗗 🤉 |
| From: 0 To: 25 | Continuous Sta | <u> </u> | Zoom InZoom Out | Zero Crossing Solver Exception | | | | ATES SHARE |
| Open Save Buffer: 50000 | Simscape Stat | tes Run Stop | Pan | Solver Reset | | Trace to Trace to Source Destination | Remove Trace | |
| FILE | LOG | PROFILE | VIEW | FILTER | | TRACE | | |
| Statistics | | Step Size | | | | | | |
| MODEL INFORMATION | | 10 ⁰ | | | | | | |
| Blocks with states | 2 | 10 | 1 | 1 | | 1 | | |
| States | 2 | | | | | | | |
| Start time | 0 | ට 10 ⁻⁵ - | | | | | | |
| Stop time | 25 | | | | | | | |
| Absolute tolerance | 1.00e-06 | b (s | | | | | | - Step Size |
| Relative tolerance | 1.00e-03 | ^{- 6-} 01 steb (sec) - 0- ⁻¹⁰ | | | | | | - Max Step Size |
| | | 10 10 | | | | | | Solver Exception |
| STEP INFORMATION | | | | | | | | Zero Crossing |
| Max step size | 1.00e-02 | 10-15 | • | 1 | | | | Solver Reset |
| Min step size | 3.55e-15 🗧 | 10 10 | 5 | 10 | 15 | 20 | 25 | |
| Average step size | 9.01e-03 | Ť | - | time (se | | | | |
| Max step size usage(%) | 89.37 | | 7 6 : | 1 | | | | |
| Total steps | 2775 | Suggestion | Zero Crossing | Solver Exception | | | | |
| | | Solver profiler detected de From: 19.36 To: 21.33 | ense groups of zero cr | ossings in these regions: | | | | |
| EVENT INFORMATION | | | ributed to the majority | of zero crossings in these r | egions. | | | |
| Zero crossing source | • | | | e zero crossing setting for th | ne block. | | | |
| Zero crossing source triggered | 1 | 5. Examine upstream bio | cks to identity potentia | I modeling improvements. | | | | |
| Total zero crossing | 130 | | | m step size 89.37% of total | | e. You can improve the si | mulation speed. | |
| Total solver reset | 131 | Increase the maximum st | ep size in the Solver p | ane of model configuration | parameters. | | | |
| Total solver exception | 0 | | | | | | | |
| Error control exception | 0 | | | | | | | |
| Newton iteration exception | 0 | | | | | | | |
| · · · · · · · · · · · · · · · · · · · | 1 | | | | | | | |
| Click and drag to move Zero Cros | ssing or its tab | | | | | | | |
| _ | | | | | | | | |





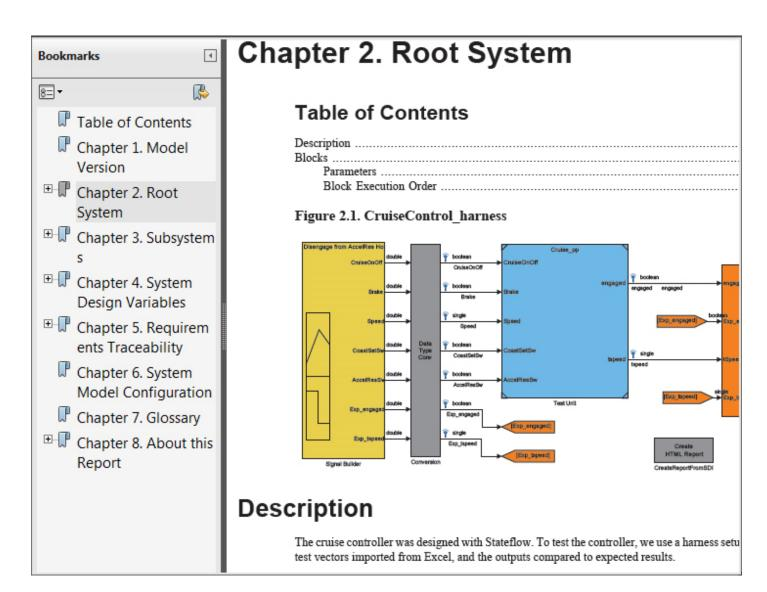


Three-Way Model Merge

| A Three-Way Merge - mine_slproject_f14.slx | | | | | | | | |
|---|----------------|-----------|--------------------------|--------|---------|---------------------|---------------------|-------------------------|
| (🎦 🏭 🛃 🗀 🗐 🚍 📐 👻 💹 🖪 | 3 🖻 🗆 🗉 | | G | нм | W | W 🛅 M | 👌 в 🔣 | 🔊 CmdDoc 🔊 WebDoo |
| Next Previous Linked scrolling Bottom Model | 8 9 9 9 9 | _ | Highlight N Always hi | | in mode | els Filter | Accept & Close V | |
| NAVIGATE | HIGH | ILIGHT | | | | FILTER | FINISH | |
| | 7f 🜵 Base : 52 | 268240c9 | 9c699aff | 23ab8 | 3fcf4ał | 5fa4a9eafo | 14 🦞 Mine | |
| Model Configuration Sets | 🖃 🌀 Mode | l Config | uration S | Sets | | | ⊡ - 🕲 M | odel Configuration Sets |
| 🖕 🔞 Configuration | 🖻 🌀 Ca | onfigura | tion | | | | 🖻 🖗 | Configuration |
| ····· Diagnostics | D | iagnosti | cs | | | | | - Diagnostics |
| Solver | S | olver | | | | | | - Solver |
| 📲 Model Hierarchy | 🖻 🎦 Mode | l Hierard | :hy | | | | 🗄 🎦 M | odel Hierarchy |
| 🗄 🎦 Simulink | 🗄 🎦 Si | mulink | | | | | <u>.</u> | Simulink |
| ⊨ | ÷ | Pilot | | | | | Ļ | 🔁 Pilot 📲 |
| 🐵 🖘 Pilot response amplitude | | | | | | | |) |
| ⊜>⊐ Pilot | | ->⊡ Pilo | ot | | | | | 🖶 🖓 Pilot |
| | | Sti | ckComn | nand_r | ad | | | StickComman |
| | ea . | - 🛨 Pilo | ot:1 -> B | us Cre | ator:1 | | | T Pilot:1 -> Bus Cu |
| ← Pilot:1 -> Pilot response amplitude:1 | | | | | | | | |
| EditorSettings | Е. | ditorSett | ings | | | | | EditorSettings |
| - | | | - | | | | 1 | |
| < III >>>>>>>>>>>>>>>>>>>>>>>>>>>>>>>>> | | | | | | | | |
| ¥ Target | | | Ψ | Ψ | Ψ | 0 | | |
| 🖓 Model Configuration Sets | | | | | | | • | |
| 🖮 🍘 Configuration | | | | | | | 🕂 Re | solve remaining 5 c |
| Diagnostics | | | | | | | Filtered | View (3) All Change |
| Solver | | | | | | | TYPE | UNR |
| 🗠 🎦 Model Hierarchy | | | | | | | Conf | |
| 🗄 🎦 Simulink | | | | | - | licted manual merge | | |
| 🗄 🖻 Pilot | | | | | | ual merge | | |
| Pilot response amplitude | \odot | | 0 | | | _ | | |
| Pilot | | | <u> </u> | | | matic | | |
| StickCommand_rad | | | | | | ⇒ ▼ | Tota | |
| | | | | | | | | |
| ■ Pilot:1 -> Branch | | | | | 0 | | | |
| | | | \odot | | - | | | 1 |
| EditorSettings | | | | | | | | |

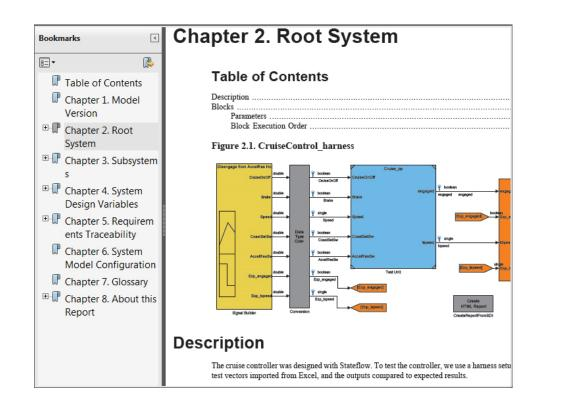


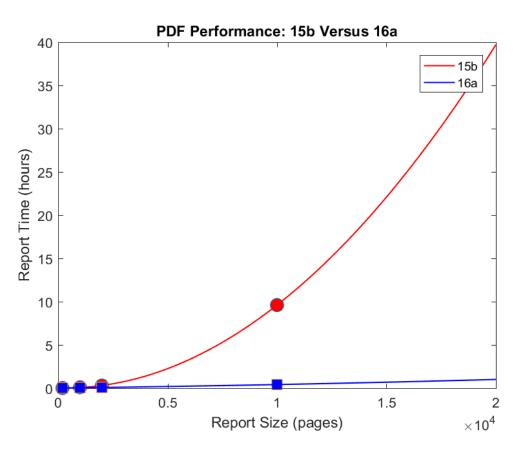
Report Generation



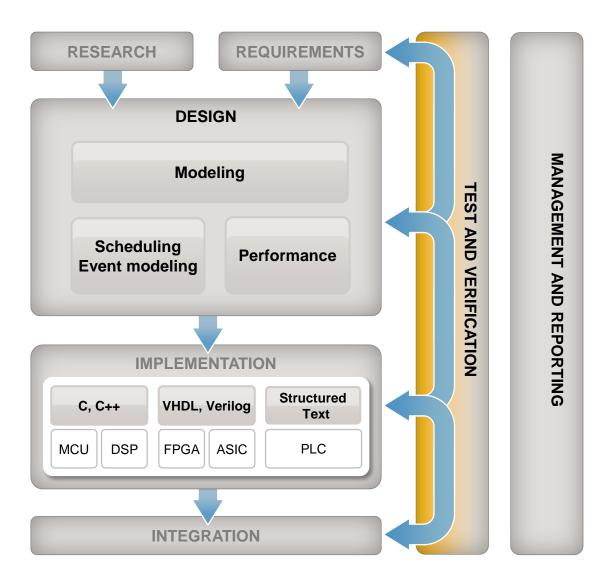


Report Generation



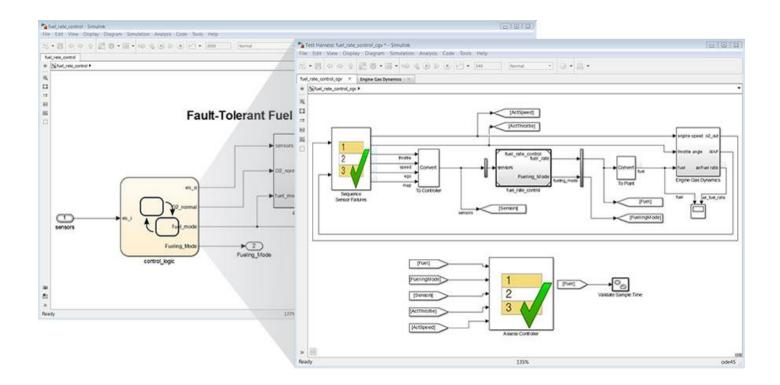


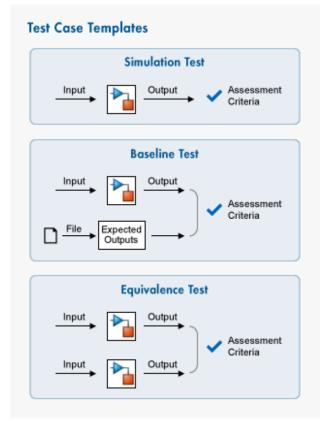






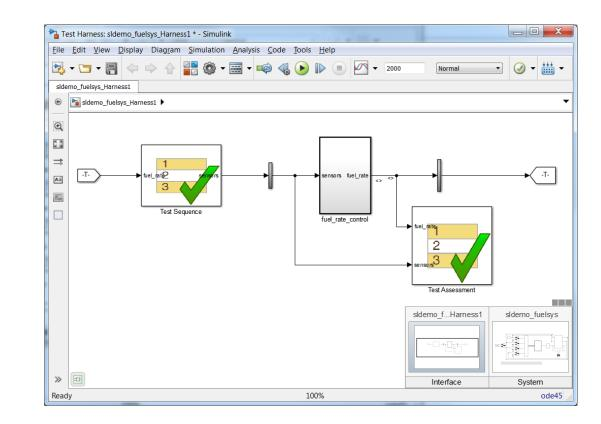
Develop, Manage, and execute simulation-based tests







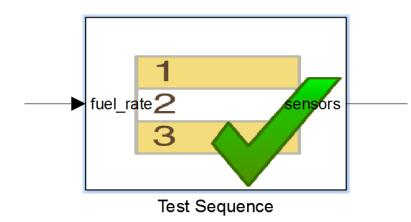
Automatically generate Test Harness





Automatically generate Test Harness

Test Sequence block



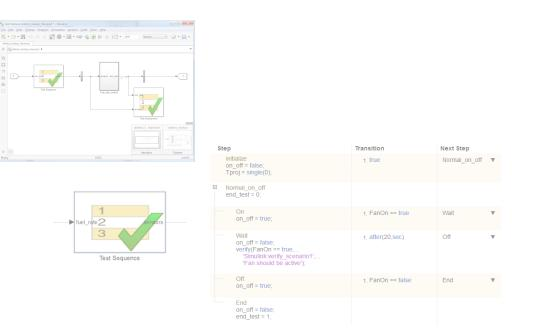
| arness | | | | |
|--|----------|-------------------|---------------|---|
| Step | | Transition | Next Step | |
| initialize on_off = false; | | 1. true | Normal_on_off | ▼ |
| Tproj = single(0); | | | | |
| <pre>Normal_on_off end_test = 0;</pre> | | | | |
| On on_off = true; | | 1. FanOn == true | Wait | • |
| Wait on_off = false; verify(FanOn == true,. 'Simulink:verify_scen 'Fan should be activ | nario1', | 1. after(20,sec) | Off | • |
| Off on_off = true; | | 1. FanOn == false | End | • |
| End on_off = false; end_test = 1; | | | | |

pre Edit View (Espity Cappon Simulaton Analysis Code Sons Hep 195 • 🗂 • 🐘 ← ⇔ 수 📲 🕲 • 🔜 • 📫 🔩 🛞 🕨 🔹 🖉 • 2000 – 2000 – 2000 – 2000 – 400 –



Automatically generate Test Harness

Create Test Sequences



Manage and Reporting

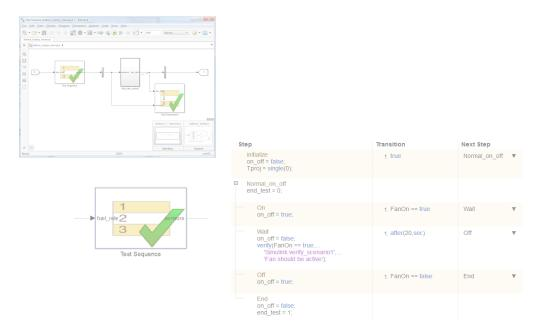
| NAME | STATUS |
|--------------------------------|---------|
| Results : 2014-Dec-10 10:41:08 | 1 💇 1 😳 |
| Test File | 1 💇 1 😳 |
| 🔺 🛅 Test Suite | 1 🥑 1 😳 |
| Baseline Test Case | 0 |
| 🔺 🔝 Baseline Criteria Result 😽 | 0 |



Automatically generate Test Harness

Create Test Sequences

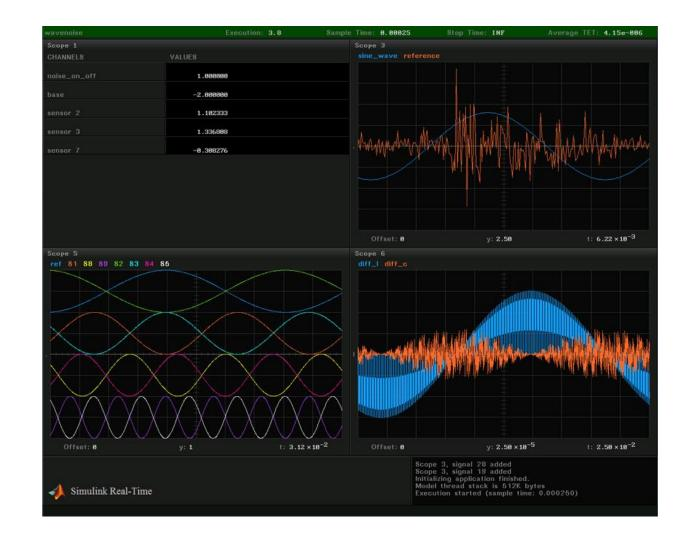




| NAME | STATUS |
|--------------------------------|---------|
| Results : 2014-Dec-10 10:41:08 | 1 🛛 1 😋 |
| ⊿ 🚍 Test File | 1 🛛 1 🕲 |
| Test Suite | 1 🛛 1 😋 |
| 🖌 🗐 Baseline Test Case | 0 |
| 🔺 🔟 Baseline Criteria Result 场 | 0 |

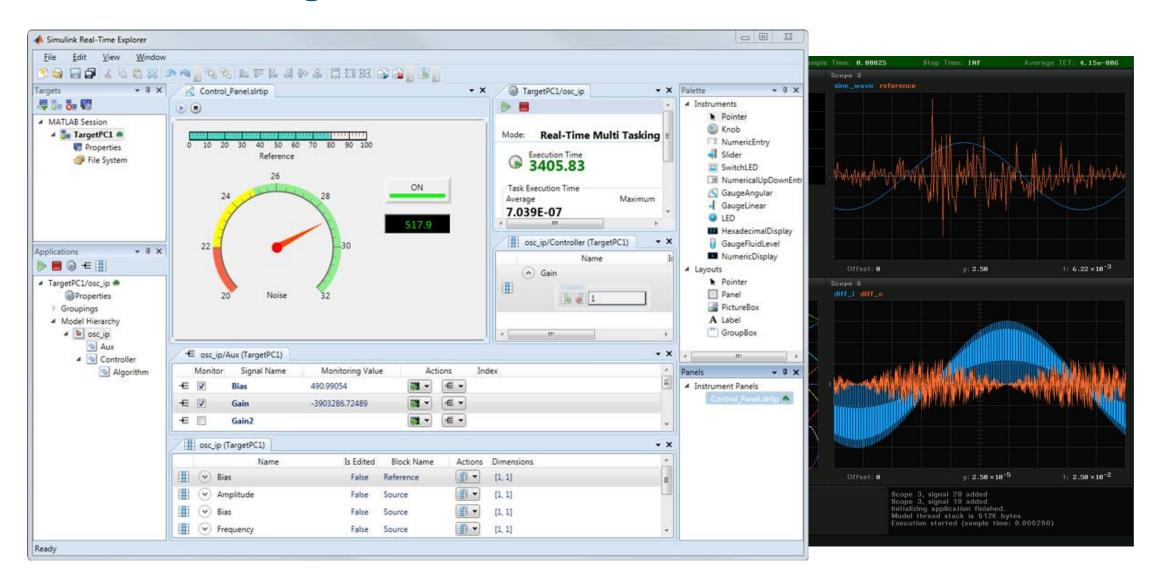


Real-Time testing with Simulink Real-Time

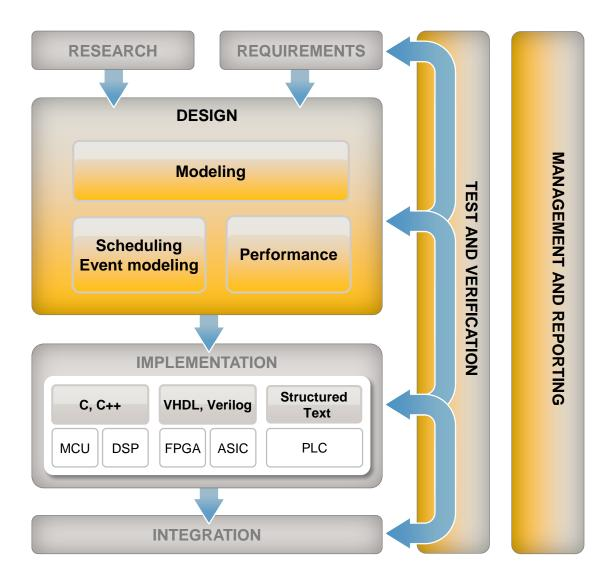




Real-Time testing with Simulink Real-Time









Questions!



Thanks!